

Daily Derivatives & Market Report

CONTENTS

Page No.	Particulars
2	Market Summary
3	Nifty Futures – Derivatives Snap
4	Bank Nifty Futures – Derivatives Snap
5	Activity in Nifty Options
6	What do Nifty Technical suggest
7	Derivative Analysis
8	Disclaimer

Index Trend Analysis

Pivot(Daily)	Close	S2	S1	Pivot	R1	R2	Daily	Weekly	Monthly
Nifty	10705	10565	10635	10740	10810	10915	Sell	Neutral	Neutral
Sensex	36093	35606	35850	36232	36476	36858	Sell	Neutral	Neutral
Nifty Futures	10711	10581	10646	10744	10809	10907	Sell	Neutral	Neutral
Bank Nifty	26758	26326	26542	26859	27074	27391	Sell	Neutral	Neutral
CNX IT	15522	15350	15436	15556	15642	15762	Sell	Neutral	Buy
CNX Midcap	15429	15176	15303	15505	15632	15835	Sell	Neutral	Sell
CNX Small Cap	5431	5337	5384	5455	5501	5572	Sell	Neutral	Sell



Market Summary

Domestic Indices	Close	Points	% Chg
SENSEX	36093.5	-470.4	-1.3
NIFTY	10704.8	-135.9	-1.3
MIDCAP	13285.3	-154.0	-1.2
SMLCAP	12703.3	-191.0	-1.5
BSEFMC	10863.2	-92.0	-0.8
AUTO	15548.6	-218.7	-1.4
POWER	1905.8	-12.9	-0.7
REALTY	1964.6	-32.3	-1.6
BSE IT	15750.7	-207.0	-1.3
BANKEX	30150.3	-518.1	-1.7
OILGAS	13117.4	-259.0	-1.9
METAL	8801.6	-145.6	-1.6

Currency Futures	Close	Pre. Pts	% Chg
26-Sep-19 EUR-INR	79.05	78.88	0.22
26-Sep-19 USD-INR	71.38	71.34	0.05
26-Sep-19 GBP-INR	88.88	88.79	0.10
26-Sep-19 JPY-INR	66.17	65.97	0.30

Advance/ Decline	Adv	Dec	Un Ch.
NSE	407	1404	111
BSE	686	1828	114

FII/DII Capital Mkt*	Buy	Sell	Net
FII	2511	3403	(893)
DII	3093	2447	646

^{*}NOTE: - FII AND DII data figure is provisional

Market Commentary

Weakness hit over Indian equity benchmarks on Thursday, with both the larger peers, Sensex and Nifty, closing lower by around 1.25% each. The markets made a lackluster start of the day, as tax collection missed target by a wide margin. As against a steep 17.5 percent higher tax collection budgeted for the full year, the government could mop-up only 4.7 percent more so far this year, with the direct tax kitty growing to Rs 5.50 lakh crore as of September 17, up from Rs 5.25 lakh crore a year-ago. Adding more concerns, the India Meteorological Department's (IMD) report showed that monsoon rains in India in the week to September 18 were above average for a third straight week, with floods hitting many districts in the central parts of the country and damaging crops such as soybean and pulses.

Indices remained under pressure for the whole day, amid a private report that India's slowdown & a simmering shadow banking crisis is putting Prime Minister Narendra Modi's goal of crafting a \$5 trillion economy by 2025 at risk. Traders paid no heed towards reports that the government decided to set up an 11-member panel. The latest decision is in line with the government's objective of promoting ease of doing business for law abiding corporates, fostering improved corporate compliance for stakeholders at large & also to address emerging issues having impact on the working of companies in the country. Investors also overlooked Niti Aayog CEO Amitabh Kant's statement that the government is doing everything possible to turn around the Indian economy & bring it back to a high trajectory growth path.

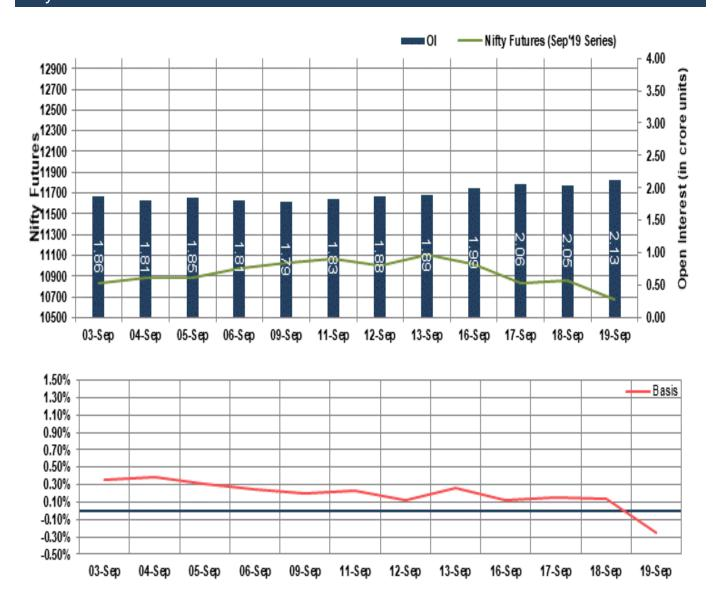
Market Turnover & FII Derivative Data

Market TO	Current	Previous	Net%
BSE CASH	1890	2047	(8)
NSE CASH	27455	28447	(3)
NSE FO	2576937	1433688	80

FII Derivatives	Buy	Sell	Net
Ind. Futures	4417	6117	(1700)
Ind. Options	367450	364603	2848
Stk. Futures	11697	12105	(408)
Stk. Options	6194	6232	(39)

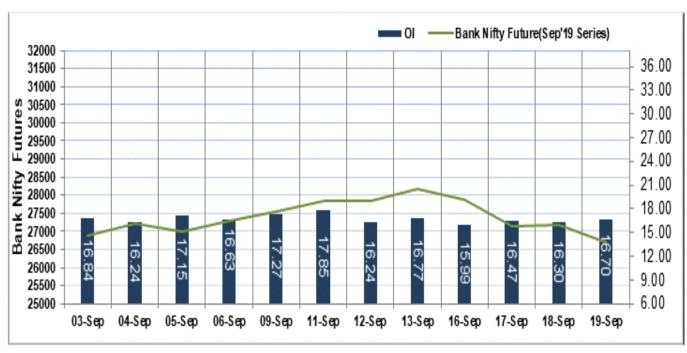


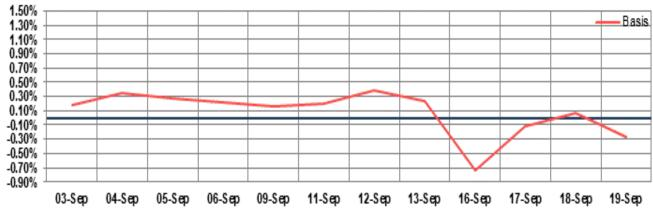
Nifty Futures





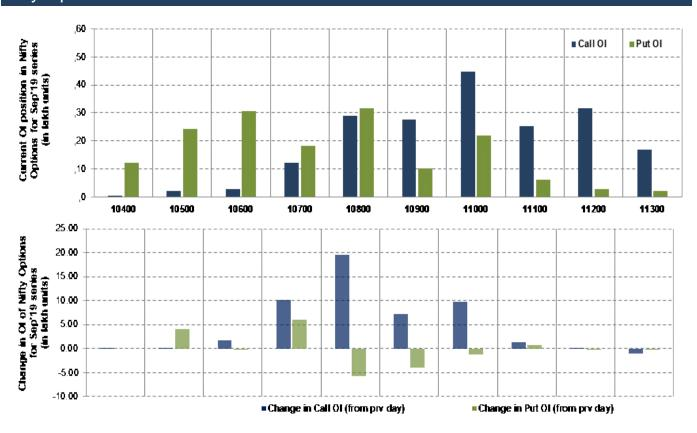
Bank Nifty Futures







Nifty Options



Note – Change in OI of Nifty Options refers to change from previous trading day Source-NSE, SIHL Derivatives Research (Institutional Equities)

- → Among Nifty calls 11,000 SP from the Sep month expiry was the most active call with an addition of 1.00 million in open interest.
- → Among Nifty puts, 10,800 SP from the Sep month expiry was the most active put with a reduction of 0.60 million open interests.
- → The maximum OI outstanding for Calls was at 11,000 SP (4.50mn) and that for Puts was at 10,800 SP (3.15mn)



Nifty Technical & Indices Levels



Nifty Cash prices have settled at 10704.80 down by 1.25 percent from the previous close. On the upper side it has resistance of 10750 and 10800 levels, while lower side it has support of 10650 and 10600 levels. Intraday traders should be cautious and take position accordingly.



Fresh Longs ↑ Open Interest ↑ Price								
Scrip	Prev. OI	Cur. OI	% Chg. Ol	LTP	Price % Chg			
IDEA	47,12,96,000	51,70,48,000	9.71	5.40	11.34			
TORNTPHARM	3,25,000	3,54,000	8.92	1695.10	1.26			
NATIONALUM	2,68,50,000	2,82,20,000	5.10	44.50	0.11			
COLPAL	14,73,500	15,46,300	4.94	1328.00	0.55			
Short-Covering ↓ Open Interest	↑ Price							
Scrip	Prev. OI	Cur. OI	% Chg. OI	LTP	Price % Chg			
COALINDIA	3,59,23,800	3,58,79,800	-0.12	193.40	0.31			
BRITANNIA	24,23,800	24,06,000	-0.73	2624.25	0.61			
TATAMOTORS	6,51,15,000	6,45,66,000	-0.84	124.35	1.72			
ESCORTS	43,82,400	43,17,500	-1.48	516.35	0.36			
Fresh Shorts ↑ Open Interest ↓ P	rice							
Scrip	Prev. OI	Cur. OI	% Chg. OI	LTP	Price % Chg			
HDFCBANK	1,49,83,500	3,15,08,000	110.28	1100.50	-49.74			
ARVIND	47,34,000	53,70,000	13.43	53.00	-5.61			
SAIL	8,34,00,000	9,28,92,000	11.38	31.95	-4.34			
ZEEL	1,72,73,100	1,90,82,700	10.48	310.60	-7.67			
Long Unwinding → Open Interest	→ Price							
Scrip	Prev. OI	Cur. OI	% Chg. OI	LTP	Price % Chg			
RAYMOND	12,92,800	12,32,800	-4.64	557.30	-1.18			
RELINFRA	96,08,000	91,48,000	-4.79	35.90	-4.27			
MCX	14,73,500	14,02,800	-4.80	909.00	-1.75			
BSOFT	34,01,700	32,28,300	-5.10	66.90	-0.59			



Disclaimer:

The Information provided by SMS or in newsletter or in any document has been prepared by Shah Investor's Home Ltd (SIHL). The Information provided by SMS or in newsletter does not constitute an offer or solicitation for the purchase or sale of any financial instrument or as an official confirmation of any transaction. The information contained herein is from publicly available data or other sources believed to be reliable, but we do not represent that it is accurate or complete and it should not be relied on as such. SIHL or any of its affiliates/ group companies shall not be in any way responsible for any loss or damage that may arise to any person from any inadvertent error in the information contained in this report or SMS. This Information provided by SMS, reports or in newsletter is provided for assistance only and is not intended to be and must not alone be taken as the basis for an investment decision. The user assumes the entire risk of any use made of this information. Each recipient of this Information provided by SMS, report or in newsletter should make such investigation as it deems necessary to arrive at an independent evaluation of an investment in the securities of companies referred to in this information provided by SMS, report or in newsletter (including the merits and risks involved), and should consult his own advisors to determine the merits and risks of such investment. The investment discussed or views expressed may not be suitable for all investors. This information is strictly confidential and is being furnished to you solely for your information.

The information should not be reproduced or redistributed or passed on directly or indirectly in any form to any other person or published, copied, in whole or in part, for any purpose. The information provided by report or SMS is not directed or intended for distribution to, or use by, any person or entity who is a citizen or resident of or located in any locality, state, country or other jurisdiction, where such distribution, publication, availability or use would be contrary to law, regulation or which would subject SIHL and affiliates/ group companies to any registration or licensing requirements within such jurisdiction. The distribution of this Information provided by SMS or in newsletter in certain jurisdictions may be restricted by law, and persons in whose possession this Information provided by SMS or in newsletter comes, should inform themselves about and observe, any such restrictions. The information given or Information provided by SMS, report or in newsletter is as of the date of the issue date of report or the date on which SMS provided and there can be no assurance that future results or events will be consistent with this information. This information is subject to change without any prior notice. SIHL reserves the right to make modifications and alterations to this statement as may be required from time to time. However, SIHL is under no obligation to update or keep the information current.

Nevertheless, SIHL is committed to providing independent and transparent recommendation to its client and would be happy to provide any information in response to specific client queries. Neither SIHL nor any of its affiliates, group companies, directors, employees, agents or representatives shall be liable for any damages whether direct, indirect, special or consequential including lost revenue or lost profits that may arise from or in connection with the use of the information. Past performance is not necessarily a guide to future performance. The disclosures of interest statements incorporated in the Information provided by SMS, report or in newsletter are provided solely to enhance the transparency and should not be treated as endorsement of the views expressed in the report. The analyst for this report certifies that all of the views expressed in this report accurately reflect his or her personal views about the subject company or companies and its or their securities, and no part of his or her compensation was, is or will be, directly or indirectly related to specific recommendations or views expressed in this report.

About Us:

Shah Investor's Home Ltd (SIHL) is an ISO 9001:2008 Certified financial Services Company established in 1994 at Ahmadabad, Gujarat. Customer satisfaction is guaranteed through our diversified product portfolio, professional management and customer first attitude. SIHL was the first broking house in Gujarat with membership in National Securities Depository Ltd (NSDL) and was the first broking name providing services in NSE F&O in Ahmedabad. Today, SIHL ranks among the top most players in Gujarat in retail stock broking area with 45 branches, 350 franchisee across India and providing service to more than 1,25,000 clients.